Pardon and Parole Board Cummulative results of current Board March 2019 through August 2019

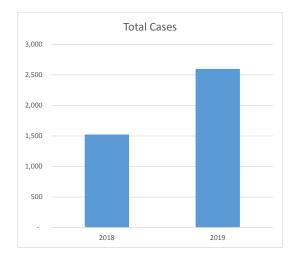
Pardons
Admin Parole
Paroles
Stage I Commutations
Stage II Commutations
Totals

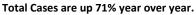
Cases Considered by the Board		Year over Year	Favorable Recommendations		Year over Year
2019	2018	Increases	2019	2018	Increases
113	97	16%	106	86	23%
222	-	N/A	222	N/A	N/A
1,252	1,190	5%	436	309	41%
799	221	262%	393	51	671%
213	16	1231%	140	10	1300%
2,599	1,524	71%	1,297	456	184%

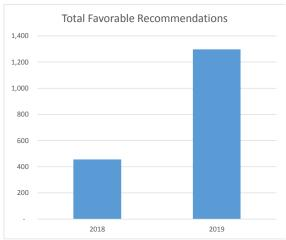
Data based upon March through August for 2019 compared to same period in 2018
Parole Cases include violent and non-violent, stage I and stage II.

Admin Parole numbers as of August 19th. Final signed parole certificates may be lower due to waivers by inmate.

Pardon, Parole, and Stage II Commutations recommendatios based upon certificates issued







Total favorable recommendations are up 184% year over year.

Pardon and Parole Board Cummulative results of current Board March 2019 through August 2019

